Birds of New York Field Guide: The Ultimate Guide for Birdwatching Enthusiasts

New York is home to a diverse and vibrant birdlife, with over 450 species calling the state their home. Whether you're a seasoned birdwatcher or just starting out, having a comprehensive field guide is essential for identifying and learning about these feathered friends. The Birds of New York Field Guide is the most up-to-date and comprehensive resource available for birdwatching in the Empire State.

Contents and Features


The Birds of New York Field Guide is packed with information and features to help you identify and learn about birds in New York. Here are a few of the key features:

- Over 450 bird species: The guide includes detailed descriptions and stunning photographs of every bird species known to occur in New York.
- Full-color illustrations and photographs: The guide features hundreds of full-color illustrations and photographs to help you identify birds in the field.
- Detailed descriptions: Each bird species is described in detail, including its size, shape, color, and behavior.
- Distribution maps: The guide includes distribution maps for each bird species, showing where they can be found in New York.

- Migration and seasonal information: The guide provides information on the migration patterns and seasonal abundance of each bird species.
- Conservation status: The guide includes information on the conservation status of each bird species, including any threats or concerns.

How to Use the Field Guide

The Birds of New York Field Guide is easy to use, even if you're a beginner. Here are a few tips to help you get started:



Birds of New York Field Guide (Bird Identification

Guides) by Stan Tekiela

★★★★★ 4.8 out of 5
Language : English
File size : 31619 KB
Text-to-Speech : Enabled
Enhanced typesetting : Enabled
X-Ray : Enabled
Word Wise : Enabled
Print length : 595 pages

Screen Reader



: Supported

- 1. Start by identifying the bird's size and shape. This will help you narrow down your search to a few possible species.
- 2. Look at the bird's color and markings. This will help you further narrow down your search and identify the bird's species.

- 3. **Observe the bird's behavior.** This can give you clues about its identity, such as whether it's a migrant or a year-round resident.
- 4. Use the distribution maps and seasonal information to determine if the bird is likely to be in your area.
- 5. Consult the conservation status information to learn about any threats or concerns for the bird species.

The Birds of New York Field Guide is an indispensable resource for birdwatchers of all levels. With its comprehensive coverage, detailed descriptions, and stunning illustrations, it's the perfect companion for your next birding adventure. So, whether you're a seasoned pro or just starting out, grab a copy of the Birds of New York Field Guide today and start exploring the amazing world of birds in the Empire State!



Birds of New York Field Guide (Bird Identification


Guides) by Stan Tekiela

★★★★★ 4.8 out of 5
Language : English
File size : 31619 KB
Text-to-Speech : Enabled
Enhanced typesetting: Enabled
X-Ray : Enabled
Word Wise : Enabled
Print length : 595 pages

Screen Reader




: Supported



The Story of Champion Bronc Rider Bill Smith: A Legacy of Grit and Glory in the Wild West

In the annals of rodeo history, the name Bill Smith stands tall as one of the most celebrated bronc riders of all time. His extraordinary skill, unwavering...



Amazing Real Life Stories In The News

The news is often filled with stories of tragedy and despair, but there are also countless stories of hope, resilience, and heroism. Here are just a...