
# 101 Freshwater Fishing Tips and Tricks for Anglers of All Levels (Including IGFA World Records)



IGFA's 101 Freshwater Fishing Tips & Tricks by Bill Dance

🚖 🚖 🚖 🌟 4.3 out of 5	
Language	: English
File size	: 13107 KB
Text-to-Speech	: Enabled
Screen Reader	: Supported
Enhanced typesetting : Enabled	
Word Wise	: Enabled
Print length	: 162 pages



Freshwater fishing is a popular and rewarding pastime enjoyed by people of all ages. Whether you're just starting out or you're a seasoned pro, there's always something new to learn about this exciting sport.

In this article, we're going to share 101 freshwater fishing tips and tricks that will help you catch more fish and have more fun on the water.

### Before You Go

1. **Do your research.** Before you head out to the water, take some time to research the area you'll be fishing. What species of fish are in the area? What are their feeding habits? What type of bait or lure should you use?

- 2. Check the weather forecast. Don't get caught in a storm! Check the weather forecast before you go fishing and be prepared for anything.
- 3. **Pack the right gear.** Make sure you have everything you need for a successful fishing trip, including a rod, reel, line, bait or lures, tackle box, and first-aid kit.
- 4. **Dress appropriately.** Wear comfortable clothing that will protect you from the sun and the elements.
- 5. **Bring plenty of food and water.** You're going to be spending a lot of time on the water, so make sure you stay hydrated and energized.

#### On the Water

- 6. **Find the fish.** The key to catching fish is to find where they are. Look for areas with structure, such as rocks, logs, and weeds. These areas provide cover for fish and make them more likely to be found.
- 7. Use the right bait or lure. The type of bait or lure you use will depend on the species of fish you're targeting. Do some research to find out what the fish in your area are feeding on.
- 8. **Present your bait or lure properly.** The way you present your bait or lure can make a big difference in your success. Experiment with different presentations until you find one that works.
- 9. **Be patient.** Fishing is a waiting game. Don't get discouraged if you don't catch a fish right away. Just keep casting and you'll eventually be rewarded.
- 10. Set the hook properly. When you feel a fish bite, set the hook quickly and firmly. This will help you to keep the fish on the line.

- 11. **Fight the fish.** Once you've set the hook, the fight is on! Reel in the fish slowly and steadily. Don't try to horse it in or you'll risk losing it.
- 12. Land the fish. Once you've tired the fish out, it's time to land it. Use a landing net or your hands to carefully bring the fish to shore.
- 13. **Release the fish.** If you're not going to keep the fish, please release it back into the water. Handle the fish carefully and wet your hands before handling it.

#### **Advanced Tips**

- 19. Learn to tie knots. Knots are essential for fishing. Learn how to tie a variety of knots so that you can be prepared for any situation.
- 20. Use a fish finder. A fish finder can help you to locate fish and determine their depth. This can be a valuable tool for finding fish in deep water or in areas with heavy vegetation.
- 21. **Use live bait.** Live bait is often more effective than artificial lures. If you can, use live bait that is native to the area you're fishing.
- 22. **Fish at the right time of day.** Fish are more active at certain times of day, depending on the species. Do some research to find out when the fish in your area are most active.
- 23. **Fish in the right weather conditions.** Fish are more likely to bite in certain weather conditions. Do some research to find out what the best weather conditions are for fishing in your area.
- 24. **Fish in the right location.** Fish are more likely to be found in certain locations, depending on the species. Do some research to find out where the fish in your area are most likely to be found.

- 25. **Be stealthy.** Fish are easily spooked. Be quiet and avoid making sudden movements when you're fishing.
- 26. **Be patient.** Fishing is a waiting game. Don't get discouraged if you don't catch a fish right away. Just keep casting and you'll eventually be rewarded.

#### **IGFA World Records**


The International Game Fish Association (IGFA) is the world's leading authority on recreational fishing. The IGFA maintains a list of world record fish caught by anglers from around the world.

Below is a list of the current IGFA world records for freshwater fish:

- Bluegill: 4 pounds, 12 ounces
- Channel catfish: 58 pounds, 0 ounces
- Chinook salmon: 83 pounds, 0 ounces
- Largemouth bass: 22 pounds, 4 ounces
- Muskellunge: 69 pounds, 15 ounces
- Northern pike: 46 pounds, 2 ounces
- Pumpkinseed: 1 pound, 8 ounces
- Rainbow trout: 48 pounds, 0 ounces
- Smallmouth bass: 11 pounds, 15 ounces
- Walleye: 25 pounds, 1 ounce

We hope these 101 freshwater fishing tips and tricks have helped you to become a better angler. Remember, the most important thing is to have fun and enjoy the experience.

#### Tight lines!



 IGFA's 101 Freshwater Fishing Tips & Tricks by Bill Dance

 ★ ★ ★ ★ 4.3 out of 5

 Language
 : English

 File size
 : 13107 KB

 Text-to-Speech
 : Enabled


 Screen Reader
 : Supported

 Enhanced typesetting: Enabled

 Word Wise
 : Enabled


 Print length
 : 162 pages





## The Story of Champion Bronc Rider Bill Smith: A Legacy of Grit and Glory in the Wild West

In the annals of rodeo history, the name Bill Smith stands tall as one of the most celebrated bronc riders of all time. His extraordinary skill, unwavering...



## **Amazing Real Life Stories In The News**

The news is often filled with stories of tragedy and despair, but there are also countless stories of hope, resilience, and heroism. Here are just a...